



SLCD20025 - 25.6V200Ah

Residential Low voltage battery system

- High energy density, small size, light weight, no pollution; (3)
- 1C rate charge/discharge; (2)
- Match varied inverters: 3
- (3) IP20 grade, suitable for indoor;
- 15 years design life, Stable performance, maintenance-free; (D)

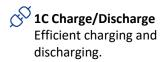




More reliable.

2 Layers Safety Design Smart Management system

Available with Wifi, Bluetooth, LCD







Luxury lithium series batteries provide superior performance, capacities and reliability. Using state of high power cell technology, the lithium series is designed for environmentally sensitive areas that require super long cycle life capabilities.

Luxury lithium batteries are widely used in industrial, residential, commercial and private applications. The maintenance free construction and advanced design features makes the lithium series the definitive choice for a wide variety of markets. Like solar and renewable energy storage, electric vehicle, golf cart and industrial equipment, floor machines, forklifts, aerial lifts, and robotics; marine, RV, and no-idle solution; Mobility and Medical Equipment; Telecom, Broadband and Cable TV; UPS systems





Factory/Office Park/Hotel/Restaurant Arbitraging from the TOU tariff, peakload shifting



Mobile charger

Used as a backup power for household use



Off-grid

Multi-energy Energy system with solar, diesel generator, wind turbine, etc.



SLCD20025 - 25.6V200Ah

Product Parameters

Residential Low voltage battery system

Model	SLCD20025 - 25.6V200Ah						
Battery Parameters							
Battery cell model	LiFePO ₄ - 200Ah						
Battery capacity	5.12kWh						
Dimensions(LxWxH)	680*415*212mm						
Weight	47						
Terminal Type	T16/Plug						
Terminal Torque	8.5N*M						
Case Material	Steel						
BMS build-in	Yes, software						
Efficiency – round trip	> 99.5						
Self Discharge per Month	< 3%						
Max parallel connectors	15						
Series connections	1						
Cycle life (1C, 25°C@100% DOD)	> 6000						
Discharge Temperature	-23~65°C						
Charge Temperature	-3~65°C						
Storage Temperature	-20~45°C						
Bluetooth(App)	Optional						
LCD Screen	Optional						
IR(internal resistance, 20	12.4mΩ@50% SOC						
Voltage Window	22.4~28V						
Recommend Charge Voltage	28.5V						
Max Charge Voltage	29.2V						
Recommend Charge current	20A						
Max continuous charge current	100A						
Recommend Discharge voltage	22.4V						
Max Discharging Voltage	21.6V						
Max Continuous Discharge current	100A						
Peak Discharge Current	120A						
Communication	RS485,Can						

^{*} The system will be derated when the ambient temperature exceeds 45°C .

Example 2 Certifications

System: CE(IEC61000,IEC62619,IEC62477),UN3480, UKCA;

Cell: IEC 62619, UL1973, UL9540A;

Pack: UN38.3;

Note: Product specifications are subject to change without any prior notice as per regular modifications made by company.

^{**} The system will be derated when the altitude is between 2000 and 3000m.



SLCD20025 - 25.6V200Ah



Residential Low voltage battery system

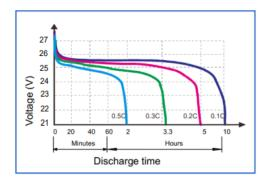
Constant Current Discharge Data (Amperes @ 25°C)

Discharge Time	1h	2h	3h	4h	5h	10h	20h
Cut off voltage (21.0V)	200A	100A	66A	50A	40A	20A	10A

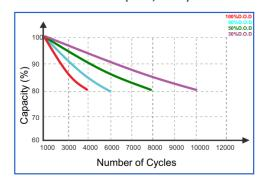
Constant Current Discharge Data (Amperes @ 25°C)

Discharge Time	1h	2h	3h	4h	5h	10h	20h
Cut off voltage (21.0V)	5120W	2560W	1280W	853W	640W	512W	256W

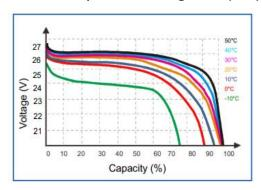
Discharge characteristics (25°C)



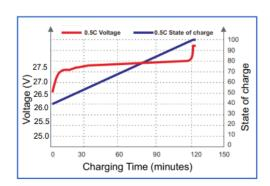
Discharge DOD discharge cycle life curve (0.2C, 25°C)



Different temperature Discharge curve (0.5C)



State of charge curve (0.5C, 25°C)



Note 1: Please always refer to the latest edition of our technical manual that published on our website to ensure safe and efficient operation.

Note 2: When make parallel connection, please full discharge batteries, then recharge after parallel connected; when series connect, please keep batteries with same remain capacity.